# Modular Cooking Range Line 900XP 4-Burner Gas Boiling Top, 10 kW

ITEM #	
MODEL #	
NAME #	
SIS #	
AIA#	



391003 (E9GCGH4C0M)

4-Burner (10 kW each) gas Boiling Top

# **Short Form Specification**

## Item No.

To be installed on open base installations, bridging supports or cantilever systems. High efficiency flower flame burners with continuous power regulation and optimized combustion. Flame failure device as standard on burners to protect against accidental extinguishing. Exterior panels of unit in stainless steel with Scotch Brite finish. Pan supports in heavy duty cast iron. Extra strength work top in heavy duty 2 mm stainless steel. Rightangled side edges to allow flush-fitting junction between units.

## **Main Features**

- Unit to be mounted on open base cupboards, bridging supports or cantilever systems.
- The four 10 kW high efficiency burners are available in 100 mm diameter with continuous power regulation from 2.2 kW to 10 kW.
- Gas appliance supplied for use with natural or LPG gas, conversion jets supplied as standard.
- Large sized pan support in cast iron (stainless steel as option) with long center fins to allow the use of the largest down to the smallest pans.
- Burners with optimized combustion.
- Flame failure device on each burner protects against gas leakage when accidental extinguishing of the flame occurs.
- Protected pilot light.
- The special design of the control knob system guarantees against water infiltration.
- IPX5 water protection.

## Construction

mm diameter

- Unit is 930 mm deep to give a larger working surface area.
- All exterior panels in Stainless Steel with Scotch Brite finishing.
- AISI 304 stainless steel worktop, 2mm thick.
- Model has right-angled side edges to allow flush fitting joints between units, eliminating gaps and possible dirt traps.

# **Optional Accessories**

Optional Accessories	
• Junction sealing kit	PNC 206086 □
Draught diverter, 150 mm diameter	PNC 206132 <b>□</b>
<ul> <li>Matching ring for flue condenser, 150 mm diameter</li> </ul>	PNC 206133 🗖
<ul> <li>Support for bridge type installation, 800mm</li> </ul>	PNC 206137 □
<ul> <li>Support for bridge type installation, 1000mm</li> </ul>	PNC 206138 □
<ul> <li>Support for bridge type installation, 1200mm</li> </ul>	PNC 206139 □
<ul> <li>Support for bridge type installation, 1400mm</li> </ul>	PNC 206140 □
<ul> <li>Support for bridge type installation, 1600mm</li> </ul>	PNC 206141 □
<ul> <li>Single burner ribbed plate for direct cooking - fits frontal burners only</li> </ul>	PNC 206172 🗖
• Flue condenser for 1 module, 150	PNC

#### APPROVAL:



206246



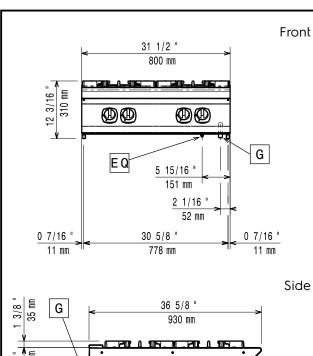
# Modular Cooking Range Line 900XP 4-Burner Gas Boiling Top, 10 kW

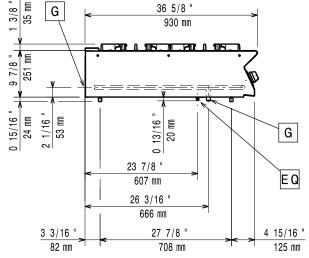
Water column with swivel arm (water column extension not included)	PNC 206289
• Water column extension for 900 line	PNC 206290 □
<ul> <li>Stainless steel double grid for 2 burners</li> </ul>	PNC 206298 ☐
• Chimney upstand, 800mm	PNC 206304 ☐
Back handrail 800mm, Marine	PNC 206308 ☐
• Back handrail 1200mm, Marine	PNC 206309 ☐
• Wok pan support for open burners (700/900)	PNC 206363 ☐
<ul> <li>Kit town gas nozzles (G150) for 900 gas boiling top</li> </ul>	PNC 206384 □
<ul> <li>Side handrail-right/left hand (900XP)</li> </ul>	PNC 216044 □
• Frontal handrail, 800mm	PNC 216047 □
• Frontal handrail, 1200mm	PNC 216049 □
• Frontal handrail, 1600mm	PNC 216050 □
<ul> <li>Large handrail - portioning shelf, 400mm</li> </ul>	PNC 216185 □
<ul> <li>Large handrail - portioning shelf, 800mm</li> </ul>	PNC 216186 □
<ul> <li>2 side covering panels for top appliances</li> </ul>	PNC 216278 □
Pressure regulator for gas units	PNC 927225

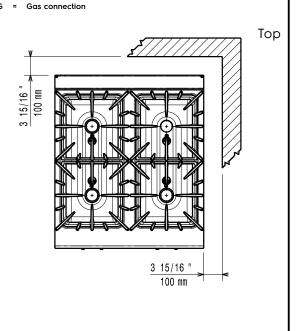




# Modular Cooking Range Line 900XP 4-Burner Gas Boiling Top, 10 kW







## Gas

Gas Power:

**391003 (E9GCGH4C0M)** 40 kW

Standard gas delivery: Natural Gas G20 (20mbar)

Gas Type Option: LPG; Natural Gas

Gas Inlet: 1/2"

## **Key Information:**

Front Burners Power: 10 - 10 kW Back Burners Power: 10 - 10 kW

**Back Burners Dimension -**

mm Ø 100 Ø 100

Front Burners Dimension -

mm Ø 100 Ø 100
External dimensions, Width: 800 mm
External dimensions, Height: 250 mm
External dimensions, Depth: 930 mm
Net weight: 79 kg

Net weight:79 kgShipping weight:72 kgShipping height:530 mmShipping width:1020 mmShipping depth:860 mmShipping volume:0.46 m³Certification group:N9CG

If appliance is set up or next to or against temperature sensitive furniture or similar, a safety gap of approximately 150 mm should be maintained or some form of heat insulation fitted.



Modular Cooking Range Line 900XP 4-Burner Gas Boiling Top, 10 kW